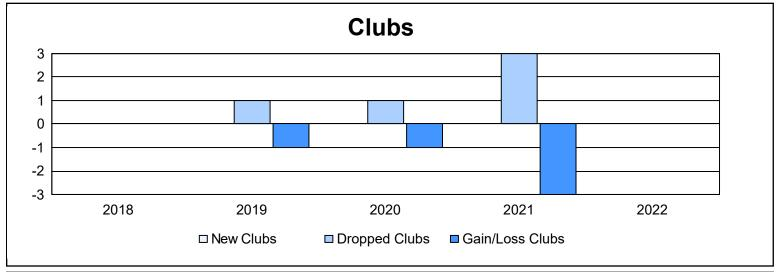
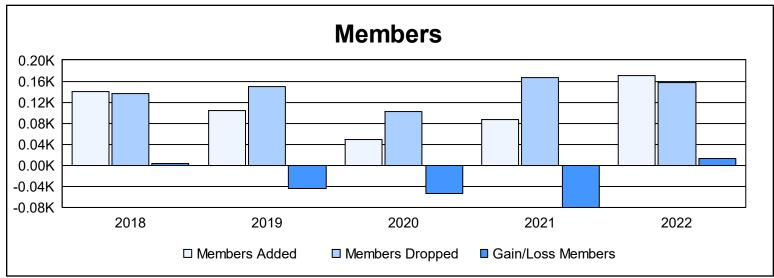
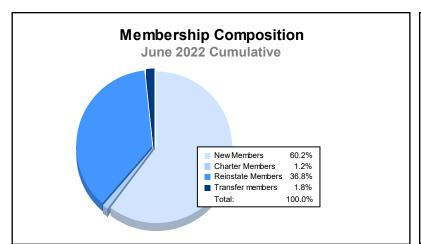
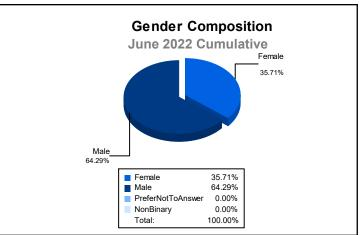
District 11 E1 As of June 2022 Cumulative

Year	New Clubs	Dropped Clubs	Gain/ Loss Clubs	New Members	Charter Members	Reinstate Members	Transfer Members	Total Member Added	Total Members Dropped	Gain/ Loss Members
2017-2018	0	0	0	125	0	9	6	140	137	3
2018-2019	0	1	-1	81	5	3	15	104	149	-45
2019-2020	0	1	-1	42	0	4	3	49	103	-54
2020-2021	0	3	-3	80	0	5	2	87	167	-80
2021-2022	0	0	0	103	2	63	3	171	158	13
Average	0	1	-1	86	1	17	6	110	143	-33









MBR0065 Page 2 of 2 5/5/2023 1:37:51PM